
# Forest of Reading 2024 Yellow Cedar Activities

IsThisAnOlogy?
Written by Amanda Dorothy Jean Bulman and Ruth Lawrence

Illustrated by Leon Chung



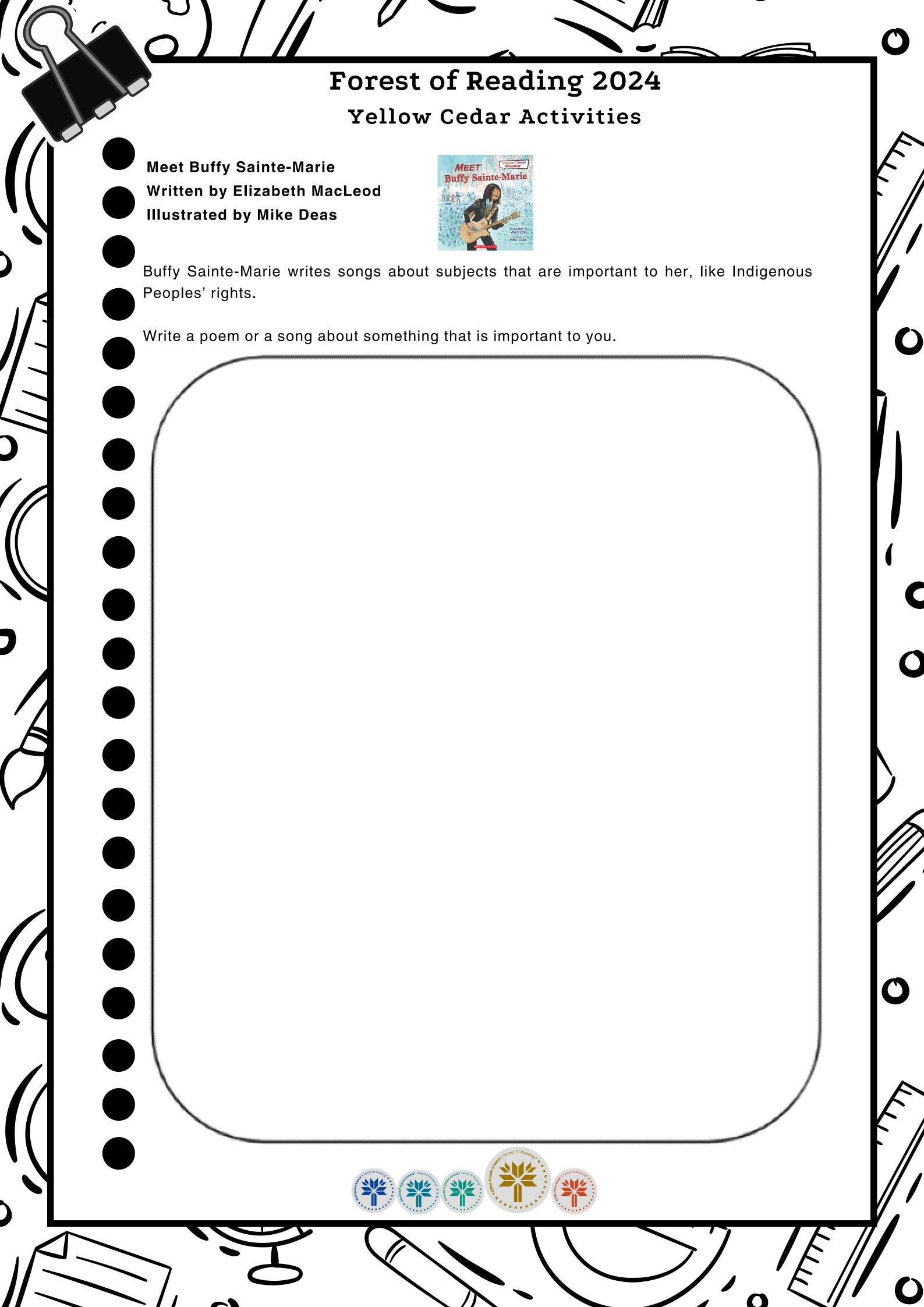
| W | Н | 0 | 0 | R | N | ı | T | Н | 0 | L | 0 | G | Υ | Z | L | К | D | J | F | R | Х | K | S |
|---|---|---|---|---|---|---|---|---|---|---|---|---|---|---|---|---|---|---|---|---|---|---|---|
| K | K | Ε | U | ı | R | Ε | S | Ε | Α | R | С | Н | K | S | Α | Р | Α | О | S | О | J | Ε | R |
| U | Ε | Р | W | Ε | 0 | S | F | G | Z | В | N | T | ı | Т | N | 0 | J | D | D | С | F | Р | В |
| R | Υ | Α | L | G | K | Υ | G | J | Р | В | 1 | R | D | S | D | L | F | F | Н | Κ | ٧ | Q | E |
| В | Р | L | Х | U | T | N | W | 0 | Υ | Ε | F | Т | Ε | J | F | L | Ε | L | J | S | Α | Z | Н |
| Ε | F | Ε | Α | В | М | W | Α | R | F | Υ | С | ı | Α | Α | 0 | ı | С | Α | Κ | Н | R | S | Α |
| Ε | Q | 0 | J | D | С | Α | S | Ε | 0 | L | 0 | G | Υ | Т | R | N | W | ٧ | R | R | М | Н | ٧ |
| S | ı | Ν | S | F | S | Р | G | S | D | С | М | Q | Ν | W | М | Α | Z | 0 | U | Т | 0 | U | ı |
| L | С | Т | G | S | U | ı | J | Ε | G | J | Ε | ٧ | F | J | Н | Т | D | U | С | G | Н | S | 0 |
| N | Т | 0 | U | Ε | ı | 0 | В | N | 1 | В | U | Α | Н | Т | Q | ı | Н | R | F | Ε | S | Т | U |
| D | S | L | L | Υ | N | L | Ε | S | S | W | J | М | Ν | ı | Z | 0 | М | S | Н | 1 | K | V | R |
| Ε | Х | 0 | R | Н | С | 0 | S | E | J | С | Н | Ε | E | S | E | N | ı | Т | G | S | W | В | 1 |
| L | K | G | S | Q | U | G | K | S | С | Z | W | 0 | Р | L | К | Н | G | Ε | 0 | L | 0 | G | Υ |
| О | Ε | Υ | T | 0 | М | Υ | D | Q | Н | K | D | D | Ν | М | R | Т | R | Υ | Q | F | S | Q | Н |
| М | Т | J | Н | Е | ٧ | ı | D | E | N | С | E | ı | Q | E | С | Ε | Α | Н | Z | Ν | В | ı | М |
| F | ı | W | D | F | Α | Q | F | R | Α | 0 | Н | E | L | R | Υ | N | Т | S | L | Z | Q | T | w |
| Α | U | F | ı | Е | L | D | W | 0 | R | K | K | ٧ | Α | D | U | М | ı | Ν | Ε | R | Α | L | Α |
| Z | J | М | С | Н | ı | U | I | Α | L | Р | E | J | Н | Н | W | G | 0 | В | F | I | С | G | D |
| G | S | Н | Α | S | С | Р | Z | Х | Т | R | С | Υ | R | С | F | К | N | X | Α | D | ٧ | J | В |
|   |   |   |   |   |   |   |   |   |   |   |   |   |   |   |   |   |   |   |   |   |   |   |   |

ORNITHOLOGY PLUMAGE ROCKS CASEOLOGY MIGRATION OCEANS GEOLOGY HABITAT BEES APIOLOGY CHEESE POLLINATION PALEONTOLOGY **EVIDENCE** BIRDS HONEY **FLAVOURS** RESEARCH EARTH SENSES

FOSSILS BEHAVIOUR MINERAL FIELDWORK

LANDFORM





## Forest of Reading 2024 Yellow Cedar Activities

Mountain of Fire
Written by Julie Roberge
Illustrated by Aless MC



STEM ACTIVITY: Make Your Own Volcano

#### Materials

- 6 cups flour
- 2 cups salt
- 4 tablespoons cooking oil
- warm water
- plastic pop bottle
- dishwashing detergent
- food coloring
- vinegar
- baking dish or another pan
- 2 tablespoons baking soda

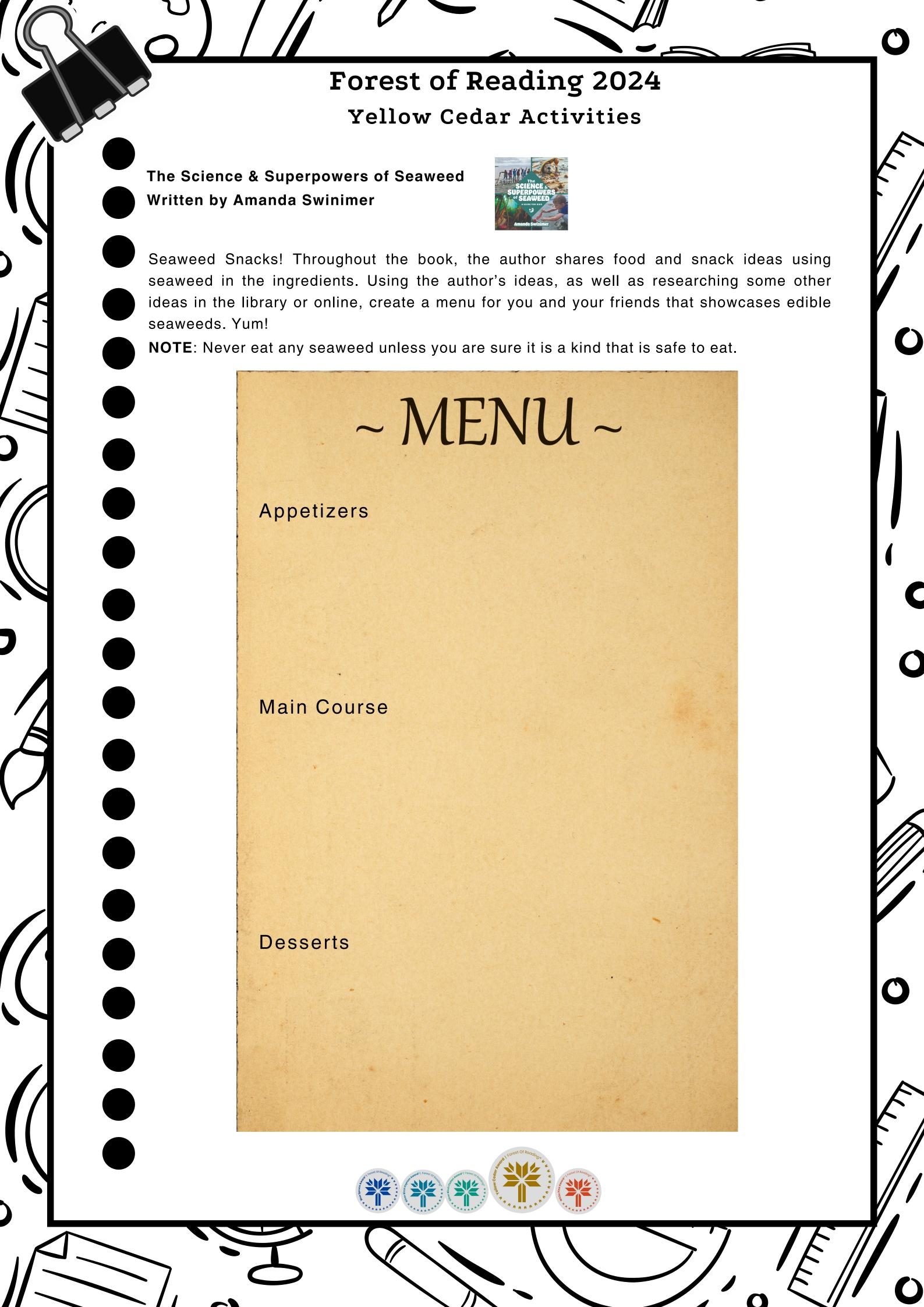
#### Method

- 1. Start by making the cone of your <u>volcano</u> by mixing 6 cups flour, 2 cups salt, 4 tablespoons cooking oil, and 2 cups of water. The resulting <u>mixture</u> should be smooth and firm (add more water if needed).
- 2. Stand the pop bottle in the baking pan and mold the dough around it to form a volcano shape. Be sure not to cover the hole or drop dough inside the bottle.
- 3. Fill the bottle most of the way full with warm water and a bit of red food coloring. (You can do this prior to sculpting the cone as long as you don't take so long that the water gets cold.)
- 4. Add 6 drops of detergent to the contents of the bottle. The detergent helps trap bubbles produced by the chemical reaction so you get better lava.
- 5. Add 2 tablespoons baking soda to the liquid in the bottle.
- 6. Slowly pour vinegar into the bottle, and then watch your volcano erupt!

#### The science behind this experiment:

- The lava is the result of a chemical reaction between the baking soda and the vinegar.
- In this reaction, carbon dioxide gas is produced, which is also present in actual volcanoes
- As the carbon dioxide gas is produced, pressure builds up inside the bottle until gas erupts from the mouth of the volcano





### Forest of Reading 2024 Yellow Cedar Activities

Why Humans Build Up: The Rise of Towers, Temples and Skyscrapers Written by Gregor Craigie Illustrated by Kathleen Fu



See if you can match up the name to the building! Write the letter from the picture beside the name of the building. See The Honour Song page for the answers.

- Bahrain World Trade Center
- 2. Big Ben \_
- Burj Khalifa \_\_\_\_\_
- 4. Chrysler Building \_\_\_\_\_
- CN Tower \_\_\_\_\_
- Eiffel Tower \_\_\_\_\_
- Empire State Building \_\_\_\_\_
- NASA Vehicle Assembly Building \_
- 9. Space Needle \_\_\_\_\_
- 10. Tokyo Skytree \_\_\_\_\_





